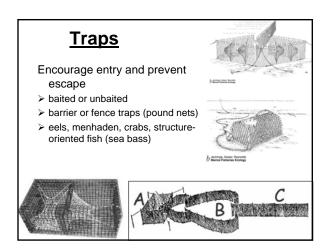

### Fishing gears and techniques (Chap. 5)

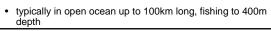
Types of gear and methods used:

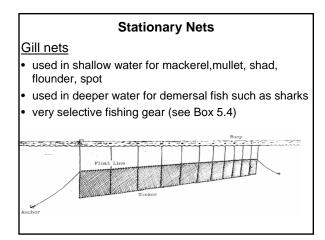
- Dependent on species targeted
- · Active and passive gears
- Must account for fish behavior
- Choice of gear depends on intended market

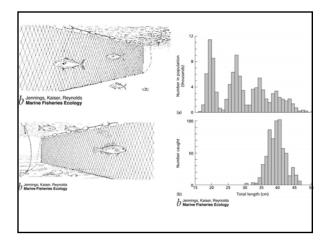


# Hook and line Hand-held J-hook vs. Circle hook commercial and recreational shark, halibut, deep water reef fishes Trolling towed behind boats to catch PELAGIC species simulating school of bait fish tuna, mackerel, dolphinfish

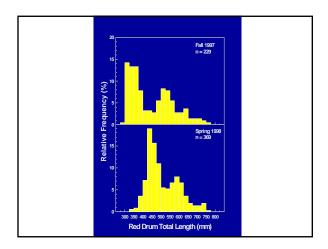










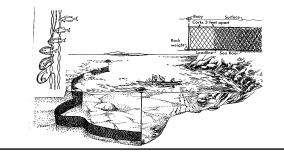


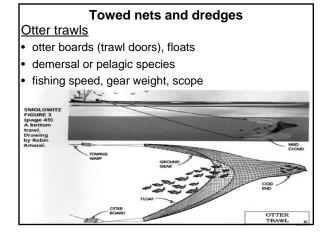


# Stationary Nets

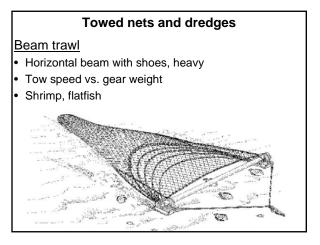
Trammel nets

small mesh panel between 2 panels of larger mesh
very effective for benthic species

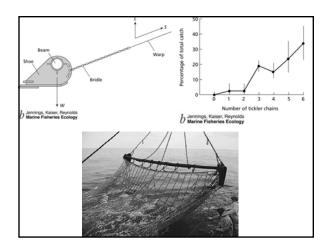




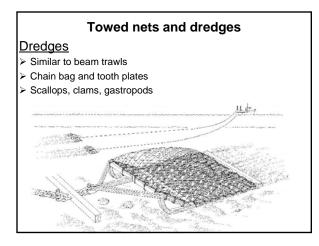












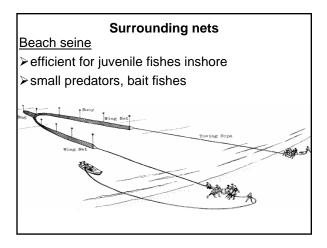
### Towed nets and dredges

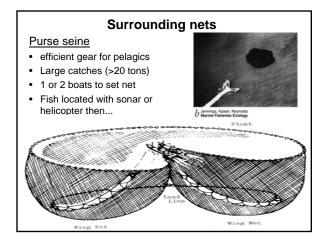
Dredges

- Most destructive to benthic habitat, but
- Bycatch of non-target species is low









# **Aggregation devices**

- Take advantage of fish aggregation behavior
- Floating rafts anchored offshore (\$\$)
- Sargassum mats, oil rigs (free to fishers)
- Advantages: reduce search time
- Disadvantages: high costs and short lifespan



#### Other techniques

- spears
- diving (can be very efficient)
- poisons
- explosives

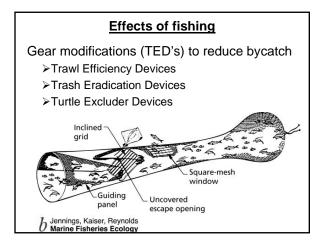


## Effects of fishing


1) Non-target bycatch (unwanted spp. & sizes)

What happens to escaped/returned individuals?

- > <u>Assume</u> that fish escaping gear are:
  - not damaged
  - minimally stressed
  - make a complete recovery
- > However, many potential negative effects:
  - Injury and stress
  - Increased vulnerability to predators and disease
  - Growth & reproductive capacity impaired
  - Depend on gear (trawl, gillnet, hook and line)






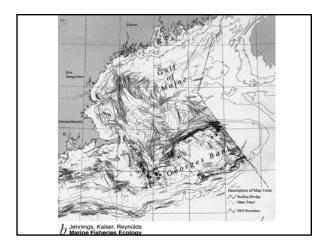


# More Effects of fishing


- 2) Ecological impacts on marine communities
  - Trophic dynamics and competition (e.g., effects of krill fishery on whale populations)
- 3) Damage to benthic habitats
  - demersal trawls and dredges
  - can assess physical damage, but hard to determine long term impacts on communities
    - may prevent settlement of benthic animals
    - may reduce structural complexity for small fish



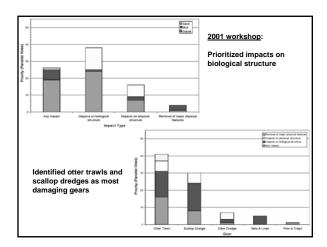




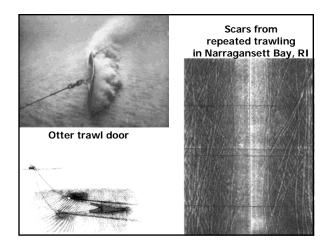







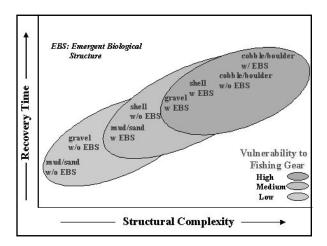




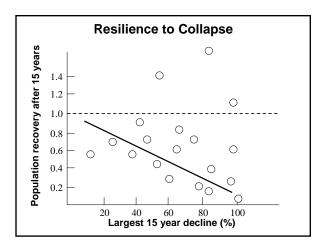














#### **Gear selectivity**

A good catch index depends on:

```
> consistent (precise) and accurate catch estimates
```

> catch rates depend on sampling gear used

#### Factors to consider when choosing a gear:

- ➢ fish girth vs. mesh size
- > gear avoidance capabilities
- fish behavior (schooling, habitat use, activity rhythms)
- > day vs. night gear deployment
- > random sample?

